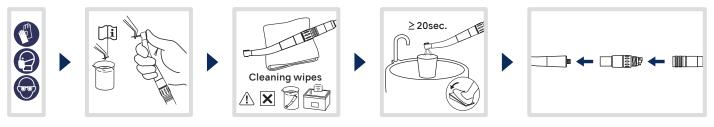


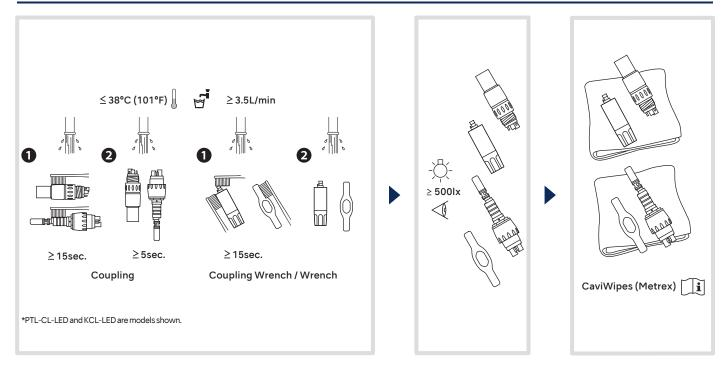
Reprocessing Instructions in accordance with ISO17664

Coupling

Preparation

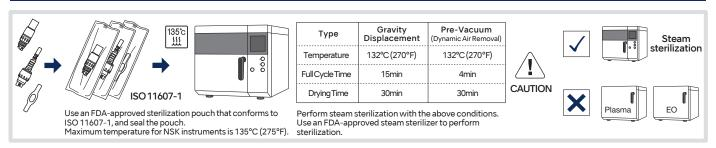


2 Cleaning and Drying



- ⚠ After cleaning, if moisture is present, wipe off with a dry cloth or blow it off with compressed air until there is no moisture in the interior and exterior.
 - · When blowing off with compressed air, cover the product with cloth to prevent scattering of water.
 - · Use a state-sanctioned disinfectant with proven bactericidal, fungicidal, and virucidal properties.

Packaging, Sterilizing, and Drying



♠ Do not attempt to sterilize the coupling wrench made of resin.

Storage

